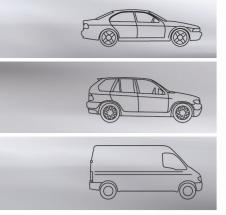
HYDRAULICS





TROUBLE TRACER – HYDRAULICS

REGULATORS BRAKE HOSES



PPEARANCE Leakage, wet spots

APPEARANCE Leakage, wet spots

CAUSE Brake hose worn

EFFECT • Loss of brake force

REMEDY Replace brake hose

Extended brake pedal travel

CAUSE Brake line rusted

EFFECT • Loss of brake force Extended brake pedal travel **REMEDY** Replace brake line

APPEARANCE Bulge on brake hose

| CAUSE | Brake hose harness damaged, brake hose clamped between moving parts. | | | | | |
|--------|----------------------------------------------------------------------|----------|--------|--------|------|---------|
| EFFECT | Brake spongy | | sinks | deeper | than | normal, |
| DEMEDV | Poplac | o all br | aka ha | 200 | | |

PPEARANCE Clutch pedal slowly returns to engaged po-

CAUSE Clutch cable does not move freely in the

EFFECT The clutch slips, excessive wear of the

REMEDY Replace the clutch inner and outer cable

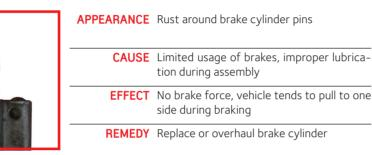
sition after release

outer cable

clutch plate

REMEDY Replace all brake hoses

WHEEL CYLINDERS





| APPEARANCE | Wet spots at | brake | drum |
|------------|--------------|-------|------|

APPEARANCE Smoke from the drum brake

| EFFE | CT Mushy brake pedal, brake pedal sinks to the floor, limited brake performance. Due to brake fluid on the brake lining the vehicle may tend to pull to one side during braking |
|------|------------------------------------------------------------------------------------------------------------------------------------------------------------------------------------------|
| REME | DY Replace brake cylinder |

CAUSE Brake lining drags against the brake drum due to stuck pistons in the wheel cylinder

EFFECT Brake lining overheats, excessive wear

drum when needed.

REMEDY Replace wheel cylinder and brake lining



| APPEARANCE | None | or | leakage/wet | spots | at | master | or |
|------------|----------------|----|-------------|-------|----|--------|----|
| | slave cylinder | | | | | | |

| | Leaking master cylinderLeaking slave cylinder |
|--------|--------------------------------------------------------------------------|
| EFFECT | Soft clutch pedal |
| | |
| REMEDY | Overhaul or replace master cylinder |

Overhaul or replace slave cylinder



CLUTCH CABLES



APPEARANCE Clutch pedal remains on the floor

CAUSE Clutch cable broken

EFFECT The clutch can not disengage and the gears cannot be shifted

REMEDY Replace clutch cable



| n.www.ferodo |
|-----------------------|
| 1 |



BRAKE CALIPERS



APPEARANCE Rust around brake caliper piston

CAUSE Dirt and moisture have entered the brake caliper, dust cap broken EFFECT Limited brake performance, vehicle tends to pull to one side during braking.

REMEDY Replace overhaul brake caliper


APPEARANCE Wet spots around brake caliper



| CAUSE | Leakage of brake caliper piston seal. |
|-------|---------------------------------------|

EFFECT Mushy brake pedal, brake pedal sinks to the floor, limited brake performance. Due to brake fluid on the brake pads the vehicle may tend to pull to one side during braking

REMEDY Replace or overhaul the brake caliper



| RANCE | Uneven wear of brake pads on one brake caliper |
|-------|------------------------------------------------|
| CAUSE | Brake caliper sliding mechanism stuck |
| | |

EFFECT One brake pad needs to brake the wheel. The vehicle may tend to pull to one side during braking. Excessive brake pad wear. **REMEDY** Clean and lubricate the caliper sliding



HANDBRAKE CABLES

CAUSE brake lining is worn while the brake lining adjustment does not work automatically

APPEARANCE Handbrake travel is too long

EFFECT The parkinhg brake cannot be applied with enough force to hold the vehicle on a slope **REMEDY** Adjust the parking brake lining, adjust the parking brake cable or replace th ebrake linina **APPEARANCE** The vehicle seems to drag while driving

| CAUSE | The parking brake cable won't release due to rust in the inner cable | | |
|--------|----------------------------------------------------------------------|--------|--|
| EFFECT | The parking brake continiously t causing the brakes to overheat | brakes | |
| DEMEDV | Deale se the available basis set is | | |

REMEDY Replace the parking brake cable

| - | APPEARANCE | The vehicle won't remain at it's position or a slope with the parking brake applied. The parking brake lever travel is at it's maxi- mum without any effort | | |
|---|------------|----------------------------------------------------------------------------------------------------------------------------------------------------------------------|--|--|
| | CAUSE | Parking brake cable broken | | |
| | EFFECT | The parking brake cannot be applied | | |

REMEDY Replace the parking brake cable

BRAKE MASTER CYLINDERS



PPEARANCE Abnormal brake pedal behaviour Brown contaminated brake fluid

CAUSE Worn seals

mechanism

EFFECT • Mushy, spongy feel in the pedal Pedal sinks slowly to the floor **REMEDY** Overhaul or replace the master cylinder

PRESSURE REGULATOR VALVES

APPEARANCE Flat spots on rear tires



CAUSE The pressure regulator valve does not work

EFFECT The rear brakes tend to lock up, especially

when the vehicle is empty or the road surface is slippery

REMEDY Check and replace the pressure regulator valve.



